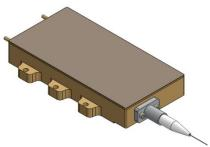
# **Data Sheet**



## TD13 969nm 140W Uncooled Multimode Laser Diode Module

TY-V-969+/-1NM-140.0W-25C-1064-0,22NA



lasers employing professional coupling technology, that enjoy multiple advantages, e.g., compact design, stable output power, high power, high efficiency and convenient packaging. These laser diode modules can provide solutions for fiber laser applications and direct suppliers.

production line to guarantee reliable, stable and long lifetime of products. To provide customers with high-quality, high-cost performance products is the company's goal.

## Specification:

SkyEra delivers TY-V-969+/-1NM-140.0W-25C-1064-0.22NA diode

The performance and aging tests have been performed upon the

#### Key Parameters:

- 0.22NA 105μm core multimode fiber
- Parallel weld 2-Pin sealed package
- Standard central wavelength 969nm
- Narrow linewidth

#### Application:

Functional parameters are tested on condition that the heat sink temperature is 25 degree, contact resistance of the component and the heat sink is smaller than 1CM<sup>2</sup> K/W.

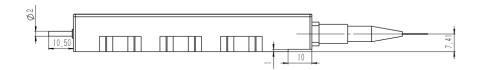
Parameter	Min	Тур	Max	Unit	Conditions
Output Power	140	-	-	W	
Centre Wavelength	968	969	970	nm	HR@ 1050-1140>25dB,
TD13					HR@ 1060-1108>30dB
Spectral Width (FWHM)	-	0.8	1	nm	0.5nm DPI@device
Threshold Current	-	1.2	1.5	А	
Operating Current	-	15	17	А	
Operating Voltage	-	21	23	V	
Conversion Efficiency	-	48	-	%	
95% Power	-	0.18	-	NA	
Wavelength shift vs. Temperature	-	0.02	-	nm/℃	
Slop Efficiency	-	13.5	-	W/A	
Storage Temperature	-30	25	70	°C	Non-Condensing
Operating Temperature	20	25	30	°C	
Fiber Bend Radius	37.5	-	-	mm	
Buffer Diameter	-	250	-	μm	
Cladding Diameter	-	125	-	-	
Core Diameter	102	105	108	М	
Numeric Aperture	0.2	0.22	0.24	mm	
Fiber length	0.9	-	-		
Protection Tube	0.9	-	1.5	-	

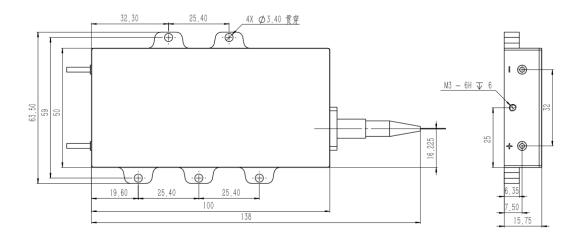
Website: www.skyeralaser.com Tel: 0511-86738588 Fax: 0511-86739955



# 2. Dimension Diagram

Unit: mm;





- Instructions
- Avoid eyes or skin exposure to direct or scattered radiation;
- ESD protection is required for transportation, storage and operation; short-circuit protection between pins is required for transportation and storage.
- Please connect pins by solder when operating current is over 6A; solder point should be close to the root of pins with a max soldering temperature at 260°C and a duration less than 10 seconds;
- Drive constant current power supply by laser and avoid surge while working;
- Operate under rated current and rated power;
- Good heat dissipation is required;
- Please test with coated fiber in order to avoid chip damage by reducing back reflection;
- Operating temperature is 20°C~30°C;
- Storage temperature is  $-30^{\circ}\text{C}^{-}+70^{\circ}\text{C}$ .









