
Data Sheet



940nm 30W HT Resistance Uncooled Multimode Laser Diode Module

TY-940+/-10NM-30.0W-25C-105-0.22NA-T3S



SkyEra delivers TY-940+/-10NM-30.0W-25C-105-0.22NA-T3S diode lasers employing professional coupling technology, that enjoy multiple advantages, e.g., compact design, stable output power, high power, high efficiency and convenient packaging. These laser diode modules can provide solutions for fiber laser applications and direct suppliers.

The performance and aging tests have been performed upon the production line to guarantee reliable, stable and long lifetime of products. To provide customers with high-quality, high-cost performance products is the company's goal.

Key Parameters:

- Based on single fire spot laser module
- High output power 30W
- High stability
- 0.22NA 105µm core multimode fiber
- Parallel weld 2-Pin sealed package
- Standard central wavelength 940nm
- RoHS compliance

Application:

- Pump source
- CATV
- Extreme environment

Specification:

Functional parameters are tested on condition that the heat sink temperature is 25 degree, contact resistance of the component and the heat sink is smaller than $1CM^2$ K/W.

Parameter	Min	Тур	Max	Unit	Conditions
Output Power	-	30.0W@25°C		W	
		16.0W@85℃	-		1550±100nm
		10.0W@105°C-			
Centre Wavelength					
-40°C	910	920	930	nm	Imax:13A@-40°C
+25℃	930	940	950		Imax:13A@+25°C
+85℃	955	965	975		Imax:12A@+85°C
+105℃	955	965	975		Imax:8A@+105°C
Spectral Width (FWHM)	-	4.0	6.0	nm	
Threshold Current	-	0.6	0.9	А	
Operating Current	-	12.0	13.0	А	
Operating Voltage	-	4.8	6.0	V	
Convention Efficiency	-	48	-	%	
Wavelength shift vs. Temperature	-	0.35	-	nm/°C	
Storage Temperature	-40	25	105	°C	Non-Condensing
Operating Temperature	-40	25	105	°C	
Fiber Bend Radius	37.5	-	-	mm	
Buffer Diameter	-	250	-	μm	
Cladding Diameter	-	125	-	μm	
Core Diameter	102	105	108	μm	
Numeric Aperture	0.2	0.22	0.24	-	
Fiber length	0.9	-	-	М	

Tel: 0511-86738588

Fax: 0511-86739955

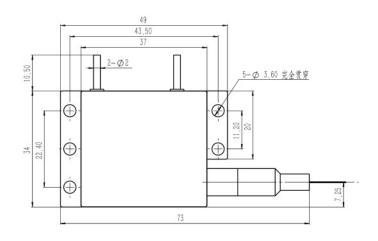
Website: www.skyeralaser.com

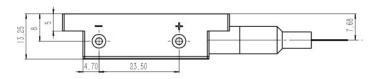




2. Dimension Diagram

Unit:MM; undeclared tolerance: ±0.5mm





- 3. Instructions
- Avoid eyes or skin exposure to direct or scattered radiation;
- ESD protection is required for transportation, storage and operation; short-circuit protection between pins is required for transportation and storage.
- Please connect pins by solder when operating current is over 6A; solder point should be close to the root of pins with a max soldering temperature at 260°C and a duration less than 10 seconds;
- Drive constant current power supply by laser and avoid surge while working;
- Operate under rated current and rated power;
- Good heat dissipation is required;
- Operating temperature is -40° C~105°C;
- Storage temperature is -40°C~105°C.





Fax: 0511-86739955

Website: www.skyeralaser.com